

Bank Watch



Is FinTech a Threat
or an Opportunity? 1

Now Available: Creating Strategic
Value Through Financial Technology 2

Public Market Indicators 5

M&A Market Indicators 6

Regional Public
Bank Peer Reports 7

About Mercer Capital 8

This month's *Bank Watch* article features an excerpt from the now available book, *Creating Strategic Value Through Financial Technology.*

For more information about the book see page 2.

JAY D. WILSON, JR.

WILEY

Is FinTech a Threat or an Opportunity?

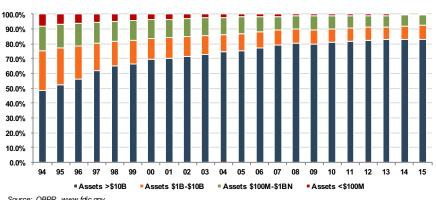
Adapted from the new book Creating Strategic Value Through Financial Technology by Jay D. Wilson, Jr., CFA, ASA, CBA.

In order to understand how FinTech can help community banks create strategic value, let us take a closer look at the issues facing community banks and discuss how FinTech can help improve performance and valuation. This is significant, particularly in the U.S., as community banks compose an important part of the economy, constitute the majority of banks in the U.S. and are collectively the largest providers of certain loan types such as agricultural and small business lending.

Threats to Community Banks

There are nearly 6,000 community banks with 51,000 locations in the U.S. (includes commercial banks, thrifts, and savings institutions). While community banks constitute the vast majority of banks (approximately 90% of U.S. banks have assets below \$1 billion), the majority of banking industry assets are controlled by a small number of extremely large banks. These larger banks have acquired assets more quickly than community banks in the last few decades (as shown in Chart 1).

Chart 1: Overview of U.S. Banks // % of Total Assets




Source: QBPR, www.fdic.gov

In addition to competition from larger banks and industry headwinds, community bankers are also attempting to assess and respond to the growing threat from the vast array of FinTech companies and startups taking aim at the banking sector. For perspective, a group of community bankers meeting with the FDIC in mid-2016 noted that FinTech poses the largest threat to community banks. One executive indicated that the payment systems "are the scariest" as consumers are already starting to use FinTech applications like Venmo and PayPal to send peer-to-peer payments. Another banker went on to note, "What's particularly concerning about [the rise of FinTech] for us is the pace of change and the fact that it's coming so guickly."

NOW AVAILABLE

Creating Strategic Value Through Financial Technology



Order Today

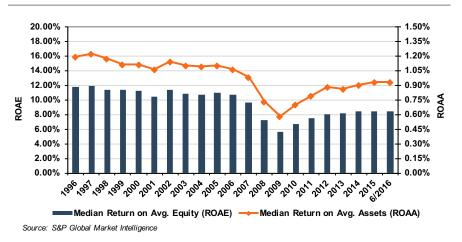
"FinTech is changing the landscape of the banking industry, so bankers need to get up to speed on how to respond. Creating Strategic Value Through Financial Technology is perfect for the community banker seeking to understand FinTech and how their bank might benefit."

-Chris Nichols, Chief Strategy Officer, CenterState Bank

Creating Strategic Value Through Financial Technology illustrates the potential benefits of FinTech to banks, both large and small, so that they can gain a better understanding of FinTech and how it can create value for their shareholders and enhance the health and profitability of their institutions.

The book contains 13 chapters broken into three sections. Section I introduces FinTech. Section II explores FinTech niches such as bank technology, alternative lending, payments, wealth management, and insurance niches. Section III illustrates how both community banks and FinTech companies can create strategic value.

Chart 2: Community Bank Profitability Trends



These significant competitive pressures combined with other industry headwinds such as higher regulatory and compliance costs and a historically low interest rate environment

have hurt returns on equity (ROEs) for community banks (as noted in Chart 2).

Opportunities for Community Banks

While many bankers view FinTech as a significant threat, FinTech also has the potential to assist the community banking sector. FinTech offers the potential to improve the health of community banks by enhancing performance and improving profitability and ROEs back to historical levels.

One way to better understand how FinTech can assist community banks is to understand where the Big Banks are outperforming smaller banks. Big Banks (defined as those with assets greater than \$5 billion) have outperformed community banks consistently for many years. In the 20-year period from 1996 to 2016, Big Banks reported a higher return on asset (ROA) than community banks in each period

except for 2009 (the depths of the financial crisis). Interestingly though, the source of outperformance is not due to net interest margin, perhaps the most common performance metric that bankers often focus on. Community banks had consistently higher net interest margins than Big Banks in each year over that 20-year period (1996-2016). Rather, the outperformance of the Big Banks can be attributed to their generation of greater non-spread revenues (i.e., non-interest income) and lower non-interest expense (i.e., lower efficiency ratios).

What We're Reading

OCC FinTech Charter: Considerations for Banks

Bank Director | Lee Schneider, Lilya Tessler, Liz Alspector, & Naeha Prakash

Bank Stocks Pause After Postelection Surge

Wall Street Journal | Aaron Lucchetti and Rachel Louise Ensign (subscription required)

Trump's Stock Rally Is Causing Problems for This Bank Merger

Wall Street Journal | Christina Rexrode and Jacquie McNish (subscription required)

With Tax Reform Running out of Time, Tax Cut Looks More Likely

SNL | Zach Fox

(subscription required)

FinTech and Non-Interest Income and Efficiency Ratios

While FinTech can benefit community banks in a number of areas, FinTech offers some specific solutions where community banks have historically underperformed: non-interest income and efficiency. To enhance non-interest income, community banks may consider a number of FinTech innovations in niches like payments, insurance, and wealth management. Since many community banks have minimal personnel and legacy systems in these areas, they may be more apt to try a new FinTech platform in these niches. For example, a partnership with a robo-advisor might be viewed more favorably by a community bank as it represents a new source of potential revenue, another service to offer their customers and it will not cannibalize their existing trust or wealth management staff since they have minimal existing wealth management personnel.

FinTech can also enhance efficiency ratios and reduce expenses for community banks. Branch networks are the largest cost of community banks and serving customers through digital banking costs significantly less than traditional in-branch services and interactions with customers. For example, branch networks make up approximately 47% of banks' operating costs and 54% of that branch expenditure goes to staffing. Conversely, the cost of ATM and online-based transactions are less than 10% of the cost of paper-based branch transactions in which tellers are involved. In addition to the benefits from customers shifting to digital transactions, community banks can utilize FinTech to assist with lowering regulatory/compliance costs by leveraging "reg-tech" solutions.

To illustrate the potential financial impact of transitioning customers to digital transactions for community banks, let's assume that a mobile transaction saves the bank approximately \$3.85 per branch transaction. If we assume that FinTech Community Bank has 20,000 deposit accounts and each account shifts two transactions per month to mobile from in-person branch visits, the bank would save approximately \$150 thousand per month and approximately \$1.8 million annually.

These enhanced earnings would serve to enhance efficiency and improve shareholder returns and the bank's valuation.

Moving beyond non-interest income and efficiency ratios, FinTech also offers a number of other potential benefits for community banks. FinTech can be used to help community banks compete against Big Banks more effectively by minimizing the impact of scale as more customers carry their branch in their pocket. By leveraging FinTech solutions, smaller banks can more easily compete against a large bank's footprint digitally via the web or a mobile device. FinTech also offers many community banks an opportunity to enhance loan portfolio diversification and regain some market share after years of losing ground in certain segments (such as consumer, mortgage, auto, and student).

FinTech can also provide an additional touch point to improve customer retention and preference. While data is limited, some studies have shown that customer loyalty (i.e., retention) is higher for those customers that use mobile offerings and digital banking (online and mobile) is increasingly **preferred by customers**. While digital is clearly growing among customer preference, data has also shown that digital-only customers can be less engaged, loyal, and profitable than those who interact with the bank through a combination of interactions across multiple channels (digital, branches, etc.). So community banks that rely more heavily on their branch networks should find it beneficial to add digital services to complement their traditional offerings in order to enhance customer retention and preference.

Change Is Inevitable, Growth Is Optional

As technological advances continue to penetrate the banking industry, community banks will need to leverage technology in order to more effectively market to and serve small businesses and consumers in an evolving environment. Community banks will likely increasingly rely on a model that makes widespread use of ATM's, the

Internet, mobile apps and algorithm driven decision making, enabling them to deliver their services to customers in a streamlined and efficient manner.

Conclusion

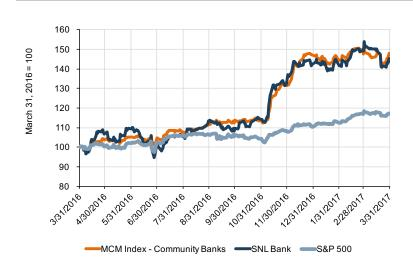
Our world is changing quickly. FinTech can represent an opportunity for community banks. Understanding how FinTech will impact your institution and your response is critical today. Many community banks are actively surveying the FinTech landscape and pursuing a strategy to improve their digital footprint and services through partnerships with FinTech companies. Our new book, *Creating Strategic Value Through Financial Technology*, can help those banks considering their FinTech strategy as it provides information on the FinTech landscape and provides an overview of a few prominent FinTech niches (payments, wealthtech, insurtech, and banktech), case studies of successful (and unsuccessful FinTech companies), as well as an overview of some key ways to value FinTech companies and assess value creation when structuring FinTech acquisitions, investments, and/or partnerships.

Whatever your strategy, understanding how FinTech fits in and adapting to the current environment is incumbent upon any institution that seeks to compete effectively and Mercer Capital will be glad to assist. We have successfully worked with both traditional financial incumbents (banks, insurance, wealth managers) as well as FinTech companies in a number of strategic planning and valuation projects over the years.

Jay D. Wilson, Jr. CFA, ASA, CBA 901.322.9725 | wilsonj@mercercapital.com

Yang Wilson, Jr.

Mercer Capital's Bank Group Index Overview



Return Stratification of U.S. Banks

Price/

20.0x

18.9x

17.5x

18.2x

16.5x

18.7x

LTM EPS

Price /

18.8x

17.0x

16.8x

19.6x

17.9x

17.8x

17(E) EPS



Median Valuation Multiples

Median Total Return as of March 31, 2017

	Median Total Return as of March 31, 2017						
Indices	Month-to- Date	Quarter-to- Date	Last 12 Months				
Atlantic Coast Index	1.19%	4.74%	47.51%				
Midwest Index	-0.09%	-1.26%	49.86%				
Northeast Index	1.30%	-0.90%	48.27%				
Southeast Index	-0.74%	-1.60%	40.86%				
West Index	-1.57%	3.12%	52.80%				
Community Bank Index	0.20%	0.51%	47.80%				
SNL Bank Index	-3.65%	1.07%	43.63%				

Median Valuation Multiples as of March 31, 2017

Price /

147%

155%

152%

146%

146%

149%

Book Value

Price /

15.8x

15.4x

14.4x

15.2x

16.0x

15.4x

18(E) EPS

Dividend

Yield

1.6%

1.9%

2.2%

1.2%

1.6%

1.8%

Price / Tangible Book

Value

158%

178%

169%

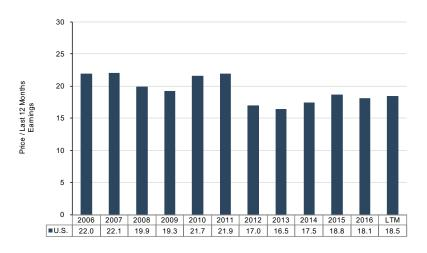
148%

151%

163%

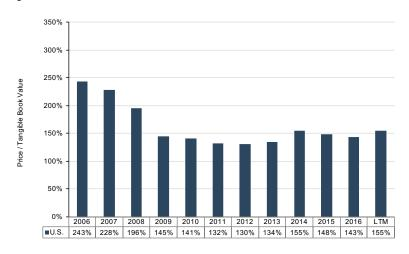
Median Price/Earnings Multiples

Target Banks' Assets <\$5B and LTM ROE >5%



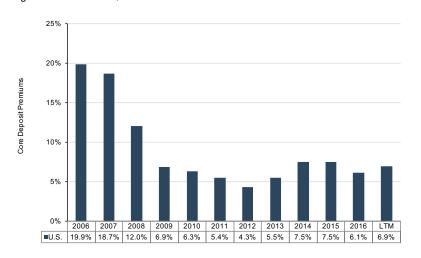
Median Price/Tangible Book Value Multiples

Target Banks' Assets <\$5B and LTM ROE >5%



Median Core Deposit Multiples

Target Banks' Assets <\$5B and LTM ROE >5%



Median Valuation Multiples for M&A Deals

Target Banks' Assets <\$5B and LTM ROE >5%, 12 months ended March 2017

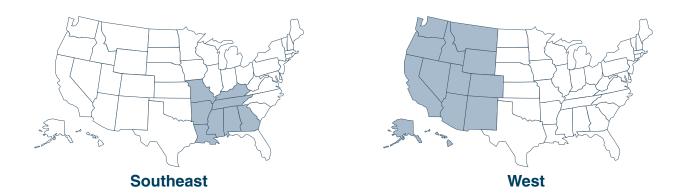
Regions	Price / LTM Earnings	Price/ Tang. BV	Price / Core Dep Premium	No. of Deals	Median Deal Value	Target's Median Assets	Target's Median LTM ROAE
Atlantic Coast	21.2x	158%	7.1%	18	54.75	436,493	7.32%
Midwest	17.2x	156%	6.8%	65	40.07	155,930	8.40%
Northeast	21.0x	196%	11.5%	5	127.67	811,368	9.50%
Southeast	18.4x	130%	5.7%	30	36.13	185,088	7.72%
West	17.5x	155%	7.6%	17	48.84	187,513	9.74%
National Community Banks	18.5x	155%	6.9%	135	44.40	207,452	8.23%

Source: S&P Global Market Intelligence

Mercer Capital's Regional Public Bank Peer Reports

Updated weekly, Mercer Capital's Regional Public Bank Peer Reports offer a closer look at the market pricing and performance of publicly traded banks in the states of five U.S. regions. Click on the map to view the reports from the representative region.







Mercer **Capital**

Financial Institutions Services

Mercer Capital assists banks, thrifts, and credit unions with significant corporate valuation requirements, transactional advisory services, and other strategic decisions.

Mercer Capital pairs analytical rigor with industry knowledge to deliver unique insight into issues facing banks. These insights underpin the valuation analyses that are at the heart of Mercer Capital's services to depository institutions.

- Bank valuation
- Financial reporting for banks
- Goodwill impairment
- Litigation support
- Stress Testing

- Loan portfolio valuation
- Tax compliance
- Transaction advisory
- Strategic planning

Mercer Capital is a thought-leader among valuation firms in the banking industry. In addition to scores of articles and books, The ESOP Handbook for Banks, Acquiring a Failed Bank, The Bank Director's Valuation Handbook, and Valuing Financial Institutions, Mercer Capital professionals speak at industry and educational conferences.

For more information about Mercer Capital, visit www.mercercapital.com.

Contact Us

Jeff K. Davis, CFA

615.345.0350

jeffdavis@mercercapital.com

Andrew K. Gibbs, CFA, CPA/ABV

901.322.9726

gibbsa@mercercapital.com

Jay D. Wilson, Jr., CFA, ASA, CBA

901.322.9725

wilsonj@mercercapital.com

MERCER CAPITAL

Memphis

5100 Poplar Avenue, Suite 2600 Memphis, Tennessee 38137

901.685.2120

www.mercercapital.com

Dallas

12201 Merit Drive, Suite 480 Dallas, Texas 75251

214.468.8400

Nashville

102 Woodmont Blvd., Suite 231 Nashville, Tennessee 37205

615.345.0350

Copyright © 2017 Mercer Capital Management, Inc. All rights reserved. It is illegal under Federal law to reproduce this publication or any portion of its contents without the publisher's permission. Media quotations with source attribution are encouraged. Reporters requesting additional information or editorial comment should contact Barbara Walters Price at 901.685.2120. Mercer Capital's Bank Watch is published monthly and does not constitute legal or financial consulting advice. It is offered as an information service to our clients and friends. Those interested in specific guidance for legal or accounting matters should seek competent professional advice. Inquiries to discuss specific valuation matters are welcomed. To add your name to our mailing list to receive this complimentary publication, visit our web site at www.mercercapital.com