

FINANCIAL ADVISORY SERVICES

## **Bank Watch**

	AND A CONTRACTOR		WW France Series	
September 2017		For Bankers Interested in FinTech	CREATING Strategic Value THROUGH Financial Technology	
ASU 2016-01: It's Not CECL, But It Could Affect You	1			
Upcoming Webinar: What Is My RIA Worth?	2	Learn More http://mer.cr/FinTechBook		
Public Market Indicators	5	http://mer.cl/imrechbook	JAY D. WILSON, JR.	
M&A Market Indicators	6		WILEY	
Regional Public Bank Peer Reports	7			
About Mercer Capital	8			

### ASU 2016-01: Recognition and Measurement of Financial Assets and Liabilities

It's Not CECL, But It Could Affect You

Complying with the revised disclosure requirements of ASU 2016-01 may necessitate that banks adopt new methodologies to determine the fair value of the bank's loan portfolio.

In listening to presenters at the recent AICPA National Conference on Banks & Savings Institutions, we gathered that some banks are taking their first fitful steps toward implementing the pending accounting rule governing credit impairment. Bankers should not lose sight, however, of another FASB pronouncement that becomes effective, for most banks, in the first quarter of 2018. Accounting Standards Update No. 2016-01 addresses the recognition and measurement of financial assets and liabilities.

#### History of ASU 2016-01

A long and winding history preceded the issuance of ASU 2016-01. In 2010, the FASB drafted a predecessor to ASU 2016-01, which required that financial statement issuers carry most financial instruments at fair value. As a result, assets and liabilities presently reported by banks at amortized cost, such as loans, would be marked

periodically to fair value. This proposal was almost universally scorned, satisfying neither financial statement issuers nor investors. The FASB followed with a revised exposure draft in 2013, which maintained amortized cost as the measurement methodology for many financial instruments. Stakeholders objected, however, to a new framework in the 2013 exposure draft that linked the measurement method (fair value or amortized cost) to the nature of the investment and the issuer's anticipated exit strategy. The FASB agreed with these concerns, eliminating this framework from the final rule on cost/benefit grounds.

The final pronouncement issued in January 2016 generally maintains existing GAAP for debt instruments, including loans and debt securities. However, the standard modifies current GAAP for equity investments, generally requiring issuers to carry such investments at fair value. Restricted equity securities commonly held by banks, such as stock in the Federal Reserve or Federal Home Loan Bank, are excluded from the scope of ASU 2016-01; therefore, no change in accounting for these investments will occur. Excluding these restricted investments, community banks typically do not hold equity securities, and we do not discuss the accounting for equity investments in this article. Interested readers may wish to review a **previous Mercer Capital article** summarizing certain changes that ASU 2016-01 makes to equity investment accounting.

#### **Entry vs. Exit Pricing**

While ASU 2016-01 maintains current accounting for debt instruments, it does contain several revisions to the fair value disclosures presented in financial statement footnotes. Originally issued via SFAS 107, these requirements were codified in ASC Topic 825, *Financial Instruments*. Although ASU 2016-01 makes several changes to the qualitative and quantitative disclosures that are beyond the scope of this article, the most significant revisions are as follows:

- » "Public Business Entities" must report the fair value of financial instruments using an "exit" price concept, rather than an "entry" price notion.<sup>1</sup>
- » Non-Public Business Entities are no longer required to present the fair value of financial instruments measured at amortized cost, such as loans, in their footnote disclosures.

Current GAAP is ambiguous regarding whether the fair value of financial instruments measured at amortized cost should embrace an "entry" or "exit" price notion.

## What Is My RIA Worth?

Tuesday, October 3, 12:00 PM CST Presented by Matt Crow and Brooks Hamner Complimentary

Of all the topics we cover on our blog *RIA Valuation Insights*, the most popular concerns what an investment management firm is actually worth. In the webinar, we will cover certain core issues such as:

- How to normalize cash flow to determine the profitability of a RIA
- How to compare different investment management firms to determine what risk-adjusted valuation multiples to apply
- How to evaluate the growth potential of one firm relative to the industry or relative to other firms
- What public company multiples say about how a private RIA is valued
- Are industry transaction multiples a useful benchmark in valuing an investment management firm?

Our whitepaper, *Valuing RIAs*, gives an overview of these questions, but we will cover them in greater depth in the webinar.



<sup>&</sup>lt;sup>1</sup> The definition of a "public business entity" is broader than the term may suggest. A registrant with the SEC is clearly a PBE, but the definition also includes issuers with securities "traded, listed, or quoted on an exchange or an **over-the-counter market**" (emphasis added). A number of banks "trade" on an over-the-counter market and therefore would appear to be deemed PBEs, even if they are not an SEC registrant. The following entities are also deemed PBEs:

<sup>•</sup> Entities filing Securities Act compliant financial reports with a banking regulator, rather than the SEC.

Entities subject to law or regulation requiring such institutions to make publicly available GAAP financial statements, if there are no contractual restrictions on transfer of its securities.

#### Mercer Capital's Bank Watch

According to the FASB, this has led to inconsistent disclosures between issuers holding otherwise similar financial instruments. Certain sections of ASC Topic 825, which carried over from SFAS 107, could be construed as permitting an "entry price" measurement. For example, existing GAAP provides an illustrative footnote disclosure describing an entity's fair value estimate for loans receivable:

The fair value of other types of loans is estimated by discounting the future cash flows using the current rates at which similar loans would be made to borrowers with similar credit ratings and for the same remaining maturities. [ASC 825-10-55-3, which is superseded by ASU 2016-01]

By referencing "current rates" on "similar loans," the guidance implicitly suggests an "entry" price notion, which represents the price paid to acquire an asset. Instead, ASC Topic 820, *Fair Value Measurement,* which was issued subsequent to SFAS 107, clearly defines fair value as an exit price; that is, the price that would be received upon selling an asset.

#### Limitations of ALCO Models

In our experience, banks often use fair value estimates derived from their asset/ liability management models in completing the fair value footnote disclosures for loan portfolios. Reliance on ALCO models suffers from several weaknesses when viewed from the perspective of achieving an exit price measurement:

1. The discount rates applied in the ALCO model to the loan portfolio's projected cash flows utilize current issuance rates on comparable loans. In certain market environments, the entry price for a loan portfolio developed using this methodology may not differ materially from its exit value. However, this approach becomes problematic when economic or financial market conditions suddenly change or the bank ceases underwriting certain loan types.

2. The treatment of credit losses is not directly observable. Instead, the ALCO model implicitly assumes that the discount rates applied to the portfolio's projected cash flow capture the inherent credit risk. However, this process does not necessarily correlate the fair value measurement to underlying credit risk. For example, a bank's automobile loans underwritten in 2015 may be underperforming expectations at origination and also performing poorly compared with 2016 and 2017 originations. The fair value measurement should not apply the same discount rate to each vintage, given the disparate credit performance.

#### **Compliance Guidance**

Complying with the revised disclosure requirements of ASU 2016-01, therefore, may necessitate that banks adopt new methodologies to determine the fair value of the

#### What We're Reading

More Small Banks Selling to Credit Unions Banking Exchange: Kevin Dobbs

In Defense of Fairness Opinions: An Empirical Review of 10 Years of Data The PE Hub Network: Chris Janssen

Defining, Adopting and Executing on Fintech Bank Director: Sam Graziano bank's loan portfolio. Mercer Capital has significant experience in determining the fair value of loan portfolios from which we offer the following guidance:

- » ASC 820 emphasizes the use of valuation inputs derived from market transactions, but such transactions seldom occur among loan portfolios similar in nature to those held by community banks. If available, market data should take precedence.
- » Absent market transactions, banks will rely on a discounted cash flow analysis to determine an exit price. To a limited extent, this is consistent with current ALCO modeling, but achieving an exit price requires additional considerations. While valuation should be tailored to each portfolio's characteristics, certain common elements are embedded in Mercer Capital's determinations of a loan portfolio's exit value:
  - Contractual cash flows. Consistent with current ALCO forecasting models, contractual cash flow estimates should be projected using a loan's balance, interest rate, repricing characteristics, maturity, and borrower payment amounts.
  - 2. Loan Segmentation. To create homogeneous groups of loans for valuation purposes, the portfolio should be segmented based on criteria such as loan type and credit risk. Credit risk, as measured by metrics such as delinquency status or loan grade, can be manifest in the fair value analysis either through the credit loss forecast or the discount rate derivation.
  - Prepayments. The contractual cash flows should be adjusted for potential prepayments, based on market estimates, as available, or the bank's recent experience.

- 4. Credit Losses. If not considered in the discount rate derivation, the projected cash flows should be adjusted for potential defaulted loans. In a fair value measurement this is a dynamic, forward-looking concept. It also is consistent with the notion in the Current Expected Credit Loss model—which underlies the recent FASB pronouncement regarding credit losses—that credit losses should be measured over the life of the loan.
- 5. Discount Rate. The discount rate should be viewed from the perspective of a market participant, given current financial conditions and the nature of the cash flow forecast. Mercer Capital often triangulates between different discount rate approaches, depending on the strength of available data. For example, we may consider (a) a weighted average cost of funding the loan, (b) market yields on traded instruments bearing similar risk, or (c) recent offering rates in the market for similar credit exposures.

Mercer Capital has developed fair value estimates for a wide variety of loan portfolios, on an exit price basis, ranging in size from under \$100 million to over \$1 billion, covering numerous lending niches, and possessing insignificant to severe asset quality deterioration. We have the resources, expertise, and experience to assist banks in complying with the new requirements in ASU 2016-01.

Andrew & Gim

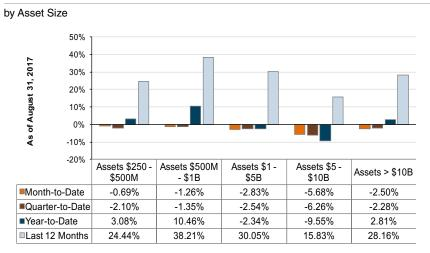
Andrew K. Gibbs, CFA, CPA/ABV 901.322.9726 gibbsa@mercercapital.com

#### Mercer Capital's Public Market Indicators

Mercer Capital's Bank Group Index Overview

#### August 31, 2016 = 100 1213/12010 A13012017 -MCM Index - Community Banks -SNL Bank -S&P 500

#### Return Stratification of U.S. Banks



#### **Median Valuation Multiples**

	Median Total Return as of August 31, 2017				Median Valuation Multiples as of August 31, 2017					
Indices	Month-to- Date	Quarter-to- Date	Year-to- Date	Last 12 Months	Price/ LTM EPS	Price / 17(E) EPS	Price / 18(E) EPS	Price / Book Value	Price / Tangible Book Value	Dividend Yield
Atlantic Coast Index	-2.07%	-2.06%	6.25%	36.76%	20.4x	18.2x	15.7x	142%	156%	1.7%
Midwest Index	-2.69%	-1.15%	-1.23%	31.79%	16.9x	16.8x	14.2x	146%	162%	2.0%
Northeast Index	-2.52%	-2.46%	-1.24%	29.50%	16.5x	16.9x	14.7x	143%	157%	2.2%
Southeast Index	-0.89%	-3.21%	-2.09%	27.38%	18.0x	18.3x	16.4x	144%	148%	1.3%
West Index	-3.07%	-1.43%	2.00%	36.87%	15.9x	16.8x	15.1x	136%	154%	1.8%
Community Bank Index	-2.50%	-2.15%	0.36%	32.19%	17.9x	17.3x	15.1x	144%	156%	1.8%
SNL Bank Index	-2.62%	-2.43%	2.14%	27.76%						

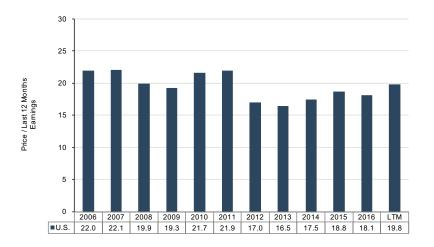
© 2017 Mercer Capital // Data provided by S&P Global Market Intelligence

#### Mercer Capital's M&A Market Indicators

#### September 2017

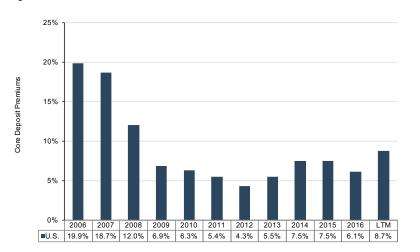
#### Median Price/Earnings Multiples

Target Banks' Assets <\$5B and LTM ROE >5%



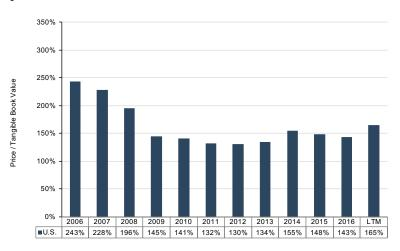
#### **Median Core Deposit Multiples**

Target Banks' Assets <\$5B and LTM ROE >5%



#### Median Price/Tangible Book Value Multiples

Target Banks' Assets <\$5B and LTM ROE >5%



#### Median Valuation Multiples for M&A Deals

Target Banks' Assets <\$5B and LTM ROE >5%, 12 months ended August 2017

Regions	Price / LTM Earnings	Price/ Tang. BV	Price / Core Dep Premium	No. of Deals	Median Deal Value (\$M)	Target's Median Assets (\$000)	Target's Median LTM ROAE
Atlantic Coast	22.1x	171%	11.0%	24	109.90	498,005	7.50%
Midwest	19.7x	166%	11.7%	55	45.42	181,409	8.83%
Northeast	17.6x	155%	4.9%	8	87.56	660,273	7.62%
Southeast	18.2x	157%	7.3%	31	38.41	175,086	8.15%
West	23.0x	182%	8.4%	23	50.81	305,609	9.11%
National Community Banks	19.8x	165%	8.7%	141	50.81	258,453	8.58%

Source: S&P Global Market Intelligence

September 2017

## Mercer Capital's Regional Public Bank Peer Reports

Updated weekly, Mercer Capital's Regional Public Bank Peer Reports offer a closer look at the market pricing and performance of publicly traded banks in the states of five U.S. regions. Click on the map to view the reports from the representative region.



**Atlantic Coast** 







Northeast







# Mercer Capital

Financial Institutions Services

Mercer Capital assists banks, thrifts, and credit unions with significant corporate valuation requirements, transactional advisory services, and other strategic decisions.

Mercer Capital pairs analytical rigor with industry knowledge to deliver unique insight into issues facing banks. These insights underpin the valuation analyses that are at the heart of Mercer Capital's services to depository institutions.

- » Bank valuation
- » Financial reporting for banks
- » Goodwill impairment
  » Litigation support
  - Litigation support
- » Stress Testing

- » Loan portfolio valuation
- » Tax compliance
- Transaction advisory
- » Strategic planning

Mercer Capital is a thought-leader among valuation firms in the banking industry. In addition to scores of articles and books, *The ESOP Handbook for Banks*, *Acquiring a Failed Bank*, *The Bank Director's Valuation Handbook*, and *Valuing Financial Institutions*, Mercer Capital professionals speak at industry and educational conferences.

For more information about Mercer Capital, visit www.mercercapital.com.

### **Contact Us**

Jeff K. Davis, CFA 615.345.0350 jeffdavis@mercercapital.com Andrew K. Gibbs, CFA, CPA/ABV 901.322.9726 gibbsa@mercercapital.com Jay D. Wilson, Jr., CFA, ASA, CBA 469.778.5860 wilsonj@mercercapital.com

#### **MERCER CAPITAL**

Memphis 5100 Poplar Avenue, Suite 2600 Memphis, Tennessee 38137 901.685.2120 **Dallas** 12201 Merit Drive, Suite 480 Dallas, Texas 75251 214.468.8400 Nashville 102 Woodmont Blvd., Suite 231

Nashville, Tennessee 37205 615.345.0350

www.mercercapital.com

Copyright © 2017 Mercer Capital Management, Inc. All rights reserved. It is illegal under Federal law to reproduce this publication or any portion of its contents without the publisher's permission. Media quotations with source attribution are encouraged. Reporters requesting additional information or editorial comment should contact Barbara Walters Price at 901.685.2120. Mercer Capital's Bank Watch is published monthly and does not constitute legal or financial consulting advice. It is offered as an information service to our clients and friends. Those interested in specific guidance for legal or accounting matters should seek competent professional advice. Inquiries to discuss specific valuation matters are welcomed. To add your name to our mailing list to receive this complimentary publication, visit our web site at www.mercercapital.com.