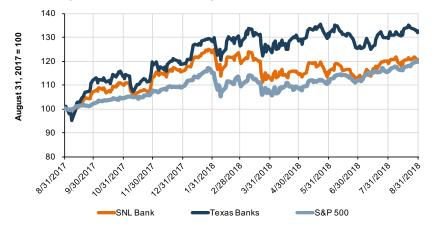
# TEXAS BANK Snapshot

September 2018

# PUBLIC MARKET INDICATORS

#### Mercer Capital's Texas Bank Group Index Overview





#### **Mercer Capital's Texas Bank Peer Reports**

Updated monthly, this report offers a closer look at the market pricing and performance of publicly traded banks in Texas. Click to view the report.

### Valuation Multiples as of August 31, 2018

	Texas Bank Index	National Bank Index
Price / LTM EPS	19.6x	19.9x
Price/18 EPS	16.2x	14.9x
Price/19 EPS	13.2x	13.3x
Price / Book Value	186%	155%
Price / Tangible Book Value	232%	181%
Dividend Yield	1.7%	1.8%

### **Contact Us**





Rohan Bose 214.468.8400 boser@mercercapital.com Mercer Capital helps banks, thrifts, and credit unions with corporate valuation requirements, transactional advisory services, financial reporting, stress testing, and strategic decisions. Learn more: http://mer.cr/dep-inst

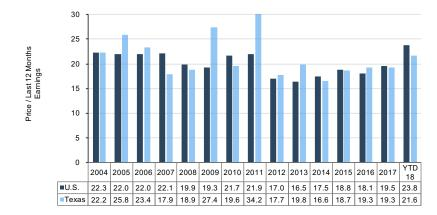


## **Texas Community Bank Transactions Announced in Last Six Months**

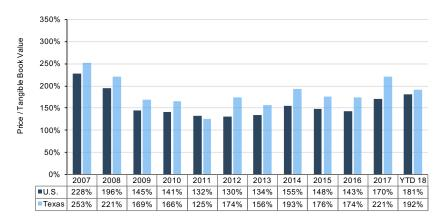
Announce Date	Buyer	Seller	Target's City (TX)	Target Assets (\$000s)	Deal Value	Price / Earnings	Price / Tangible BV	Tang. Premium / Core Deposits
Apr 18, 2018	BancorpSouth Bank	Icon Capital Corporation	Houston	793,655	145.8	21.0	217.8	16.0
Apr 30, 2018	Allegiance Bancshares Inc.	Post Oak Bancshares Inc.	Houston	1,430,951	350.4	20.8	223.7	18.8
May 17, 2018	Rio Financial Services Inc.	Elsa State B&TC	Elsa	199,102	NA	NA	NA	NA
May 21, 2018	Hanmi Financial Corp.	SWNB Bancorp Inc.	Houston	404,488	71.5	22.0	145.0	9.8
Jul 9, 2018	Vantage Bancorp Inc.	Inter National Bank	McAllen	1,378,577	NA	NA	NA	NA
Jul 13, 2018	Keystone Acquisitions Inc.	Ballinger National Bank	Ballinger	42,419	NA	NA	NA	NA
Jul 19, 2018	Spirit of Texas Bancshares Inc	Comanche National Corp.	Comanche	347,915	55.8	18.8	157.5	9.1
Jul 24, 2018	Veritex Holdings Inc.	Green Bancorp Inc.	Houston	4,391,677	1,000.0	24.2	249.9	NA
Jul 31, 2018	Steele Holdings Inc.	Joaquin Bankshares Inc.	Huntington	130,838	NA	NA	NA	NA

# Median Price/Earnings Multiples

Target Banks' Assets <\$5B and LTM ROE >5%



# **Median Price / Tangible Book Value Multiples** Target Banks' Assets <\$5B and LTM ROE >5%



#### Mercer Capital Memphis | Dallas | Nashville

#### www.mercercapital.com

Source: S&P Global Market Intelligence. Copyright © 2018 Mercer Capital Management, Inc. All rights reserved. It is illegal under Federal law to reproduce this publication or any portion of its contents without the publisher's permission. Media quotations with source attribution are encouraged. Reporters requesting additional information or editorial comment should contact Barbara Walters Price at 901.685.2120. Mercer Capital's newsletter is published monthly and does not constitute legal or financial consulting advice. It is offered as an information service to our clients and friends. Those interested in specific guidance for legal or accounting matters should seek competent professional advice. Inquiries to discuss specific valuation matters are welcomed. To add your name to our mailing list to receive this complimentary publication, visit our web site at www.mercercapital.com.